# Empirical Modeling of Fouling Rate of Milk Pasteurization Process : A case study

by Titik Budiati

Submission date: 21-Feb-2023 11:15AM (UTC+0700) Submission ID: 2019344087 File name: Paper\_9.0\_Advanced\_Journal.docx (291.71K) Word count: 2607 Character count: 13916 IJASC 15-1-2

### Empirical Modeling of Fouling Rate of Milk Pasteurization Process : A case study

Titik Budiati<sup>1</sup>, Nanang Dwi Wahyono<sup>2</sup>, Muh. Hefni<sup>3</sup>

<sup>1</sup>Food Technology, State Polytechnic of Jember, Jember, Indonesia titik.budiati@gmail.com
<sup>2</sup>State Polytechnic of Jember, Jember, Indonesia nanangdwiw355@gmail.com
<sup>1</sup>Food Technology, State Polytechnic of Jember, Jember, Indonesia muh\_hefni@yahoo.co.id

#### Abstract

Fouling heat exchanger becomes a major problem of dairy industry and it increases the production cost. These are lost productivity, additional energy, additional equipment, chemical, manpower, and environmental impact. Fouling also introduces the risk of food safety due to the improper heating temperature which allow the survival of pathogenic bacteria in milk, introducing biofilm formation of pathogenic bacteria in equipments and spreading the pathogenic bacteria to milk. The aim of this study is to determine the fouling rate during pasteurization process in heat exchanger of pasteurized milk produced by Village Cooperative Society (KUD) "X" in Malang, East Java Indonesia by using empirical modeling. The fouling rate is found as 0.3945 °C/h with the heating process time ranged from 0 to 2 hours and temperaturedifference (hot water inlet temperature and milk outlet temperature) ranged from 0.654 to 1.636 °C. The fouling rate depends on type and characteristics of heat exchangers, time and temperature of process, milk type, age of milk, seasonal variations, the presence of microorganism and more. This results will be used to plan Cleaning In Place (CIP) and to design the control system of pasteurization process in order to maintainthe milk outlet temperature as standard of pasteurization.

Keywords: empirical modeling, fouling, heat exchanger, milk, pasteurization.

#### 1. INTRODUCTION

Fouling on the surface of plate heat exchanger during pasteurization of milk, a complex process formed by protein and minerals, may reduce the efficiency of heat transfer and increase the dropping of pressure. The run time of heating process may be decreased because of the graduate blockage of milk that passed into

Manuscript Received: Jan. 10, 2015 / Revised: Feb. 5, 2015 / Accepted: Mar. 13, 2015 Corresponding Author: titik.budiati@gmail.com Tel: +60(4)6533813 Food Technology, State Polytechnic of Jember

the heater. See real costs due to the presence of fouling might rise in plants such as additional energy, additional equipment, log productivity, additional manpower, additional chemicals, and environmental impact [1]. Moreover, the possibility of deterioration in product quality might increase because the process fluid could not be heated up to the required temperature such as in pasteurization of milk. In past gurization milk process, the improper heating might not kill the pathogenic bacteria which might release into the process stream and contaminate the milk product [2]. The presence of pathogenic bacteria in pasteurized milk introduced the health risk to human health [3].

Commonly, milk fouling is formed rapidly. This evidence caused heat exchangers in milk plants required to be cleaned every day or more frequent to ensure the production efficiency, production capability, strict hygiene standards. For comparison this evidence, the heat exchangers in petrochemical or other plants was cleaned every year or every semester to remove the fouling [2]. According to Gillham *et al.* [1] rapid fouling might lead the frequent interruptions of production for cleaning-in place (CIP). The cost of production interruption might be more compared with those of reduction of efficiency [2]. Approximately 80% of total production costs in milk processing industry might be announced by cleaning due to the presence of fouling in process equipments [4]. Furthermore, meeting the quality and safety aspects of milk product are placed in the top list of milk industry due to its importance to human health. The aim of this study is to determine the fouling rate during pasteurization process in heat exchanger of pasteurized milk produced by Village Cooperative Society (KUD)  $-X \parallel$  in Malang, East Java Indonesia by using empirical modeling.

#### 2. MATERIAL AND METHODS

Raw fresh whole milk was collected by milk tanker from dairy farms in Dau collection area of the KUD —XI, Malang, East Java, Indonesia. About 8000 L of fresh raw whole milk was chilled at 4°C, preheated, homogenized, separated, pasteurized at 72°C for 15 seconds and chilled to 4°C. The whole milk was standardized to maximal 2.8% of fat content and minimal 2.5% of protein content. The data were collected during 2013. Prior to pasteurization, analysis of protein was carried out to know protein content of milk by using Kjeldhal method [5]. Fat content of milk was also analyzed using Babcock method [6].

The pasteurization plant controlled the pasteurization temperature (up to 80°C). The heat exchanger (Alfa-Laval Sweden) comprised of two sections. The first section consisted of cooler and pre-heater. This was followed by second section which was pasteurizer heater and final cooler. The heaters were controlled automatically using cooling and heating water circuits. The flowing of water and milk at plate heat exchanger was countercurrent. Each section was equipped with temperature sensors to measure the inlet and outlet temperatures of the milk and water. The holding tubes of pre-heater and pasteurization heater were located each other for 4 m.

The milk heating were started on water, and this switched to milk once temperature control had been established. The start of the fouling run was taken as the time at which the milk, displacing the water, reached pasteurization heater. Mean fouling mes varied among the different season and different milking time (morning and afternoon). The pasteurization plant was thoroughly cleaned-in-place prior to every run. The hot water inlet temperature and the milk outlet temperature in heat exchanger (Alva Laval, Lund, Sweden) of pasteurization process were recorded. This was calculated by using formula of Srichantra *et al*. [7] as below:

$$\Delta T = TW_2 - TM_1$$

12

Empirical Modeling of Fouling Rate of Milk Pasteurization Process : A case study

where :  $TW_2$  = hot water inlet temperature TM<sub>1</sub> = milk outlet temperature

 $y^* = mt + C_3$ where  $y^* = predicted \Delta T$  $m = fouling rate (^{O}C/h)$ t = time from start of run (h) $C_3 = Best fit \Delta T at start of run$  (2)

#### Statistical analysis

The differences in fat and protein contents of pasteurized milk during dry and wet season were determined by using Student's two tailed paired t-test (SPSS version 13.0) at a significance level of P<0.05. This was also carried out for analyzing the difference of fat and protein milk content of pasteurized milk of morning and afternoon milking.

#### 3. RESULTS and DISCUSSION

The basis of calculating fouling rate in pasteurized milk process was presented in figure 1. This calculation was based on the data obtained from heat plate exchanger (stage 2) which carried out the pasteurization process at KUD -XII at Dau, Malang, East Java, Indonesia. The fouling rate among milk collected during different season (dry and wet season) and different milking time (morning and afternoon) were shown in figure 2 to 4.

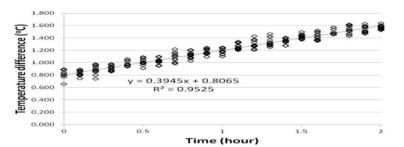
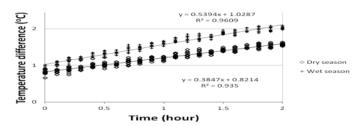
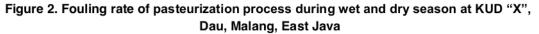


Figure 1. Fouling rate of pasteurization heating at KUD "X" at Dau, Malang, East Java, Indonesia





13

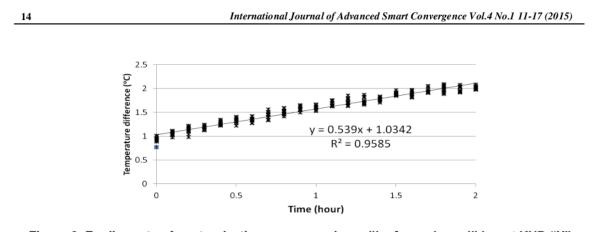


Figure 3. Fouling rate of pasteurization process using milk of morning milking at KUD "X" at Dau, Malang, East Java, Indonesia

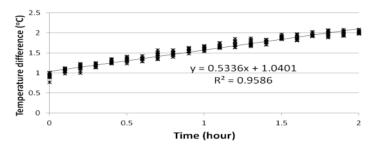
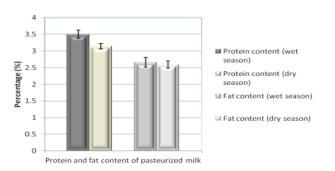


Figure 4. Fouling rate of pasteurization process using milk of afternoon milking at KUD "X" at Dau, Malang, East Java, Indonesia

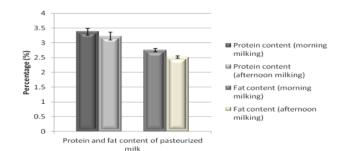
Fouling rate could be measured by using deposit weight measurement [8], pressure loss measurement [9], heat transfer coefficient measurement [10] and temperature difference measurement [11]. In this present study, temperature difference (hot water inlet temperature and milk outlet temperature) in heat exchanger of pasteurization process is used to determine the fouling rate. The temperature difference is ranging from 0.654 to 0.896 °C at t<sub>0</sub>. This increases after 2 hours which is ranging from 1.524 to 1.636 °C.

In this present study, fouling rate of pasteurized milk is observed to be relatively higher on wet season (0.5394) compared to those of dry season (0.3847) as shown in Figure 2. According to Bansal and Chen [2] and Bansal *et al.* [12] a seasonal variation could attribute to milk composition. De Jong [13] revealed that whey protein -lactoglobulin, constituted about 0.32% in whole milk, has initiated milk fouling. The constituent of milk was influenced by the feed [12, 14]. In this present study, the farming cows are fed by grass. Hidayati [15] reported that grass, as energy source and high of fiber, were planted in many kind area. This author also reported that grass production in dry season was lower up to 50% than those in wet season. This present study observes that protein and fat content are relatively higher in pasteurized milk during wet season (Figure 5). There is significant difference between protein content of pasteurized milk during wet and dry season (P < 0.05). No statistically significant difference in fat content of milk was set by using homogenization and cream separation to meet the standard such as protein content (minimal for 2.5%) and fat content (maximal for 2.8%).



#### Figure 5. Protein and fat content of pasteurized milk during dry and wet season at KUD "X" at Dau, Malang, East Java, Indonesia

Besides seasonal variations, the variation of fouling rate was influenced by different milking time. In this present study, the fouling rate of pasteurized milk is observed to be slight higher in milk of morning milking (0.539) compared to those of afternoon milking (0.5336) as shown in Figure 3 and 4. The interval between milking might influence to composition of milk nutrient. According to Klopčič *et al.* [16] longer milking intervals did not change protein content as much as fat content. This present study observes that protein content of milk is not significantly different between those of morning milking and afternoon milking. However, this present study observes that fat content in pasteurized milk of morning milking is relatively higher than those of afternoon milking (Psq.0.5). Fat contents of milk is significantly different between those of morning milking and afternoon milking is relatively higher than those of afternoon milking (Psq.0.5). Frank O'Mahony [17] revealed that shorter interval of milking may decrease the fat contents of milk.



## Figure 6. Protein and fat content of pasteurized milk of morning and afternoon milking at KUD "X" at Dau, Malang, East Java, Indonesia

According to Bansal and Chen [2], heating the milk might lead native proteins ( $\beta$ -Lg) denaturation, reacted with other denaturated protein and introduce the presence of fouling. Fouling was classified as typeA (protein) fouling and type B (mineral) fouling which was formed different temperature. These authors revealed that type A (white, soft, and spongy) was formed in the range of 75°C to 110°C and type B (hard, complet, and grey in colour) was formed at temperature above 110°C. The deposits of type A werecomposed by 30-70% proteins (mainly  $\beta$ -Lg), 30-40% minerals, 4-8% fat and the deposits of type B were composed by 70-80% minerals (mainly calcium phosphate), 15-20% proteins, and 4-8% fat. In this present

15

study, temperature of water inlet in pasteurization process ranged from 75 to 77 °C with the temperature difference ranged from 0.654 to 2.088°C. Thus, the fouling form can be classified as type A and is caused mainly by protein. Besides seasonal variations and time milk collection, the fouling rate was influenced by age of milk, time and temperature of process, milk type, the presence of microorganism, type and characteristics of heat exchangers and more [2, 18].

The cleaning in place (CIP) was carried out to ensure the cleanliness of pasteurization heating section. In this present study, CIP was done immediately when fouling rate reach 0.8 °C/h. Srichantra *et al.* [7] reported that CIP was done to ensure the cleanliness of plate heat exchanger.

#### 4. CONCLUSION

The fouling rate in plate heat exchanger of pasteurization process at KUD  $-X\parallel$  plant, Dau, Malang, East Java, Indon i is found as 0.3945 °C/h with the heating process time ranged from 0 to 2 hours and temperature difference (hot water inlet temperature and milk outlet temperature) ranged from 0.654 to 1.636 °C. Fouling in milk pasteurization process can be initiated by composition of milk which depend on seasonal variation and time collection of milk. Cleaning in place was done to ensure the cleanliness of plate heat exchanger and the temperature required by pasteurization process to kill vegetative especially pathogenic bacteria.

#### REFERENCES

- [1]Gillham, C.R., Fryer, P.J., Hasting, A.P.M. & Wilson, D.I, -Enhanced cleaning of whey protein soils using pulsed flowsl *Journal of Food Engineering*, Vol.46, pp.199–209, 2000, USA.
- [2] Bansal, B. & Chen, X. D, -A critical review of milk fouling in heat exchangers, Comprehensive Reviews in Food Science and Food Safety, Vol. 5, No. 2, pp 27-33, 2006, USA.
- [3]Oliver, S. P., Jayarao, B. M., & Almeida, R. A, -Foodborne pathogens in milk and the dairy farm environment: food safety and public health implications, *Foodborne Pathogens and Disease*, Vol. 2, No. 2, pp. 115-129, 2005.
- [4] van Asselt, A.J., Vissers, M.M.M., Smit, F., & de Jong, P, -In-line control of fouling. Proceedings of heat exchanger fouling and cleaning—challenges and opportunities, Proceeding of Engineering Conferences International, June 5-10, 2005, Kloster Irsee, Germany.
- [5] AOAC, Official Methods of Analysis of AOAC International, 17th ed., AOAC International, Maryland, USA, 2000.
- [6] AOAC, Official Methods of Analysis of AOAC International, 18th ed., AOAC International, Maryland, USA, 2005.
- [7] Srichantra, A., Newstead, D. F., Mccarthy, O. J., & Paterson, A. H. J, -Effect of preheating on fouling of a pilot scale UHT sterilizing plant by recombined, reconstituted and fresh whole milks, *Food and Bioproducts Processing*. Vol. 84, No. 4, pp. 279-285, 2006, Germany.
- [8] Sadeghinezhad, E., Kazi, S. N., Dahari, M., Safaei, M. R., Sadri, R., & Badarudin, A, -A comprehensive review of milk fouling on heated surfaces, *Critical reviews in food science and nutrition*, [Epub ahead of print], 2014, USA.
- [9] Petermeier, H., Benning, R., Delgado, A., Kulozik, U., Hinrichs, J., & Becker, T, -Hybrid model of the fouling process in tubular heat exchangers for the dairy industry, *Journal of Food Engineering*, Vol. 55, No. 1, pp. 9-17. 2002, USA.

- [10] Fickak, A., Al-Raisi, A., & Chen, X. D, -Effect of whey protein concentration on the fouling and cleaning of a heat transfer surface, *Journal of food engineering*, Vol. 104, No. 3. pp. 323-331, 2011, USA.
- [11] Albert, F., Augustin, W., and Scholl, S, -Roughness and constriction effects on heat transfer in crystallization fouling, *Chemical Engineering Science*, Vol. 66, No. 3, pp. 499-509, 2011, The Netherlands.
- [12] Bansal, B., Habib, B., Rebmann, H., & Chen, X.D, –Effect of seasonal variation in milk composition on dairy fouling, Proceedings of 8th International Conference on Heat Exchange, fouling and Cleaning, June 14-19, 2009, Austria.
- [13] De Jong, P, –Impact and control of fouling in milk processing, *I Trends in Food Science and Technology*, Vol. 8, No. 12, pp. 401-405, 1997, The Netherlands.
- [14] Hoffman, P. C., and Esser, N. M, -Effects of Forage Species on Milk Protein Production by Lactating Dairy Cows, *The Professional Animal Scientist*, Vol. 17, No. 4, pp. 274-279, 2001, USA.
- [15] Hidayati, A, -Dairy Goats Feeding Profile in Lowland Area, East Java Province, Indonesia, Journal of Biology, Agriculture and Healthcare, Vol. 4, No. 7, pp. 32-38, 2014, USA
- [16] Klopčič, M., Malovrh, Š., Gorjanc, G., Kovač, M., & Osterc, J, -Prediction of daily milk fat and protein content using alternating (AT) recording scheme, Czech Journal of. Animal Science, Vol. 48. pp. 449-458, 2003, Czech.
- [17] Frank O'Mahony, F, Experiences in Ethiopia in ILCA Manual No. 4, Dairy Technology Unit International Livestock Centre for Africa, Addis Ababa, Ethiopia, 1998.
- [18] Prakash, S., Datta, N., & Deeth, H. C, -Methods of detecting fouling caused by heating of milk, Food reviews international, Vol. 21, No. 3, pp. 267-293, 2005, USA.

## Empirical Modeling of Fouling Rate of Milk Pasteurization Process : A case study

#### **ORIGINALITY REPORT**

9 SIMILA	<b>%</b> ARITY INDEX	<b>0%</b> INTERNET SOURCES	9% PUBLICATIONS	<b>0%</b> STUDENT PAPERS
PRIMAR	A.H.J. Pa Fouling Recomb	antra, D.F. News aterson. "Effect of of a Pilot Scale L bined, Reconstitu Food and Biopro	of Preheating JHT Sterilizing Ited and Fresh	on g Plant by n Whole
2	Bipan Bansal. "A Critical Review of Milk Fouling in Heat Exchangers", Comprehensive Reviews in Food Science and Food Safety, 4/2006 Publication			
3	E. Sadeghinezhad, S. N. Kazi, M. Dahari, Mohammad Reza Safaei, Rad Sadri, A. Badarudin. "A Comprehensive Review of Milk Fouling on Heated Surfaces", Critical Reviews in Food Science and Nutrition, 2014 Publication			v of Milk

4 Shimane W. Makhabu. "Resource partitioning within a browsing guild in a key habitat, the

1%

## Chobe Riverfront, Botswana", Journal of Tropical Ecology, 2005

Publication

Exclude quotes On Exclude bibliography On Exclude matches < 1%